* READ CITY USA OCEANSOR POSSIBILITIES




If you complete this activity, log another hour of reading in Read City USA's 2022 reading voyage, Oceans of Possibilities. Together, Knox County will read one million hours!

OCEAN FINGER PUPPETS

Color and cut out the sea creatures. (Hint: You do not have to cut on the solid black outline. You can simplify each figure's shape-such as the dotted line on the jellfish!) There are more creatures on the next page!

Cut out a finger holder for each puppet, Fold the dotted lines under and glue the tabs onto the back of your finger puppet to make a holder. You may need to adjust to the size of your finger. (Optional: Instead of a holder, glue a straw, popsicle stick, or other implement to the back.)






OCEAN FINGER PUPPETS







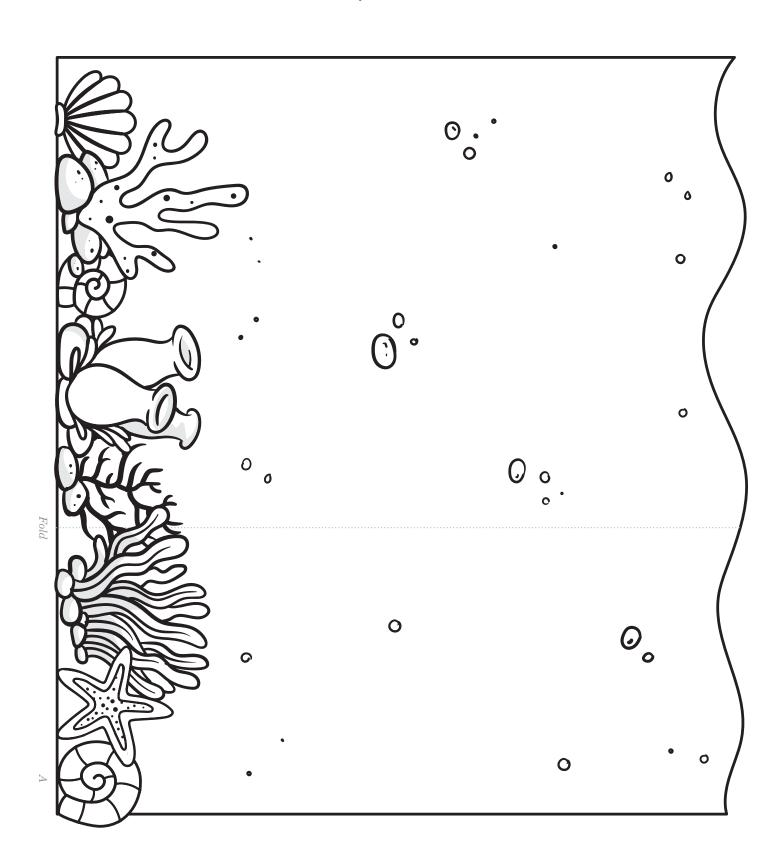


OCEAN FINGER PUPPETS





Color and cut out the underwater backdrop below. Tape or glue piece "A" to piece "B". Fold on the dotted lines to form a "z" and stand up as a backdrop for your animals.



OCEAN FINGER PUPPETS





Color and cut out the underwater backdrop below. Tape or glue piece "A" to piece "B". Fold on the dotted lines to form a "z" and stand up as a backdrop for your animals.

